# GAM Swiss Small & Mid Cap Equity Ra CHF Inc

Marketing Material - Data as of 31.05.2025

NAV per share CHF 129.03



#### Investment objective and overview

The fund aims to achieve long-term capital appreciation primarily through investments in a diversified portfolio of Swiss small and mid-cap shares. The fund is suitable for equity investors with a long-term approach and a high to very high degree of risk tolerance, wishing to participate in the potential of small and mid-cap companies in Switzerland. The fund is an appropriate complement to an equity portfolio containing Swiss blue chip

#### Opportunities

The Fund invests in a broadly diversified equity universe and seeks opportunities for returns wherever they exist

The objective is to identify the potential investments that, in the Investment manager's opinion, are attractive and could generate positive opportunities for investors.

A highly qualified and experienced management team actively manages the Fund on the basis of a fundamental valuation approach

# The Fund gives access to an actively managed portfolio of shares issued by small and medium-sized Swiss companies.

Capital at Risk: All financial investments involve an element of risk. Therefore, the value of the investment and the income from it will vary and the

Currency Risk - Non Base Currency Share Class: Non-base currency share classes may or may not be hedged to the base currency of the Fund. Changes in exchange rates will have an impact on the value of shares in the Fund which are not denominated in the base currency. Where hedging strategies are employed, they may not be fully effective.

Equity: Investments in equities (directly or indirectly via derivatives) may be subject to significant fluctuations in value.

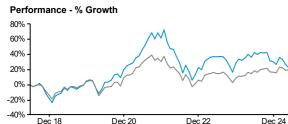
Liquidity Risk: Some investments can be difficult to sell quickly which may affect the value of the Fund and, in extreme market conditions, its ability to meet redemption requests

Single Country Risk: Investment in companies of a single country may be subject to greater political, social, economic and tax risks and may be more volatile than investments in more broadly diversified funds. Local tax law may change retrospectively and without notice.

List Not Exhaustive: This list of risk factors is not exhaustive. Please refer to the relevant Fund's prospectus.

## **Fund performance**

Performance in %			Cumulative						Annualised			
	YTD	1M	3M	6M	1Y	2Y	3Y	5Y	Since launch	3Y	5Y	Since launch
Fund	4.66	8.29	-0.70	1.71	-6.93	-3.18	2.88	28.48	32.78	0.95	5.13	4.15
Benchmark	10.00	6.21	3.88	9.08	7.33	11.09	10.86	31.75	27.25	3.50	5.66	3.52
Rolling perform	ance											
May - May (%)			2020 - 20	21	2021	- 2022	2	022 - 2023	202	23 - 2024	20	24 - 2025
Fund			41.	.75		-11.90		6.25		4.03		-6.93
Benchmark			33.	.69		-11.11		-0.21		3.51		7.33



#### Fund statistics\* Statistic

Ann	nualised standard deviation (%)	18.78	14.07
Beta	a	1.29	n.a
Cor	relation	0.96	n.a.
Sha	rpe ratio**	0.00	0.18
Trac	cking error (%)	6.44	n.a

Computed over 3 years

\*\*Risk free rate is Average CHF 1 Month

Deposit Rate

# Risk profile



#### **Fund facts**

Fund management company: FundRock Management Company S.A.
Investment management company: GAM Investment Management (Switzerland) AG
Fund managed by: Thomas Funk Legal structure: SICAV (LU) - Partie I Domicile: Luxembourg

Benchmark: Swiss Performance Index (SPI) Extra (Gross Dividend)

Inception date of the fund: 24.04.1992 Inception date of the class: 11.06.2018 Total fund assets: CHF 223.56 m Base currency of the class: CHF

Currency hedging: not hedged against base currency

Dealing day: Daily Subscriptions (Cut off): Daily (15:00 CET) Redemptions (Cut off): Daily (15:00 CET) Management fee: 0.65%

Please see the current fund prospectus for further details on fees and charges. Ongoing charge: 0.96%, 31.12.2024 ISIN: LU1819529030

Bloomberg: GMSSMRA LX SEDOL: BD93DH8 Valoren: 41664963 WKN: A2JM9W
Data sources: RIMES, Bloomberg

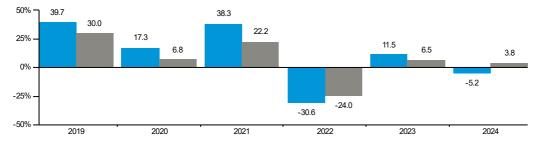
### **Contact details**

Fund Benchmark

FundRock Management Company S.A. Airport Centre, 5 Heienhaff, L-1736 Senningerberg Luxemboura Tel: +352 (0)2 6484401

For updates on this fund see www.gam.com. Access may be subject to certain restrictions.

# Calendar year performance in %



# Key to charts and tables:

Fund: GAM Swiss Small & Mid Cap Equity Ra CHF Inc Benchmark: Swiss Performance Index (SPI) Extra (Gross Dividend)

Past performance is not an indicator of future performance and current or future trends. The performance values refer to the net asset value and are calculated without the commission and costs incurred on issue, redemption or swapping (e.g. transaction and custody costs of the investor). The fund does not include the security of capital which is characteristic of a deposit with a bank or building society. The indications are based on figures denominated in CHF. If this currency is different from the currency of the country in which the investor is resident, the return may increase or decrease as a result of currency fluctuations. Indices cannot be purchased directly.

Before subscribing, please read the prospectus and the KID/KIID which are available at www.gam.com or from your distributor.

Benchmark: Until 01.09.2020 Swiss Performance Index (SPI) Small- & Mid-Cap GD

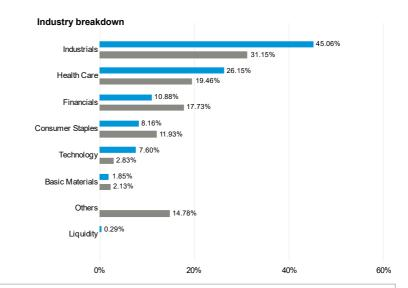




#### Asset allocation

#### Top 10 holdings

Name	% of Fund
Chocoladefabriken Lindt & Spruengli AG	6.08
Straumann Holding AG	5.62
Swissquote Group Holding SA	4.51
Galderma Group AG	4.33
VAT Group AG	4.29
Sulzer AG	4.05
SGS SA	3.95
Georg Fischer AG	3.79
Ypsomed Holding AG	3.50
Julius Baer Group Ltd	3.18
Total	43.30



#### Key to charts and tables:

Fund: GAM Swiss Small & Mid Cap Equity Ra CHF Inc Benchmark: Swiss Performance Index (SPI) Extra (Gross Dividend)

Allocations and holdings are subject to change. Past performance is not an indicator of future performance and current or future trends.

#### **Glossary**

Ongoing charge: the ongoing charge is a measure of the annual expenses incurred by a fund and is expressed as a percentage. It allows an accurate comparison of the costs of funds from different companies to be made.

Risk rating: The summary risk indicator is a combination of a market risk measure and credit risk measure. The market risk measure is based on an annualized volatility measure, calculated over the last 5 years of history if available. Where 5 years' performance history is not available the data is supplemented by proxy fund, benchmark data or a simulated historical series as appropriate. This profile is determined using historical data, as such may not be a reliable indication for the future risk profile. The credit risk measure is assessing credit and concentration risk within the portfolio. The indicators are not guaranteed and may shift over time. The lowest category does not mean 'risk free'.

# Important legal information

Source. CAM. unless otherwise stated, (Where applicable and, unless otherwise noted, performance is shown net of fees, on a NAV to NAV basis). CAM has not independently verified the information from their source and CAM gives no assurance, acceptance of crimpled, at to whether such information is noturally to complet. It is source to contrary to less or other equilations. The responsibility of or with their residence, denirated office in a State or Country in which such distribution, publication, making available or use is contant to less or other regulations. The responsibility of their such as a state of the country to less or other regulations. The responsibility of their such as a state of the country to less or other regulations. The responsibility of their such as a state of the country of the such as a state of the country of the such as a state of the country of the such as a state of the country of the such as a state of the country of the such as a state of the country of the such as a state of the country of the such as a state of the country of the such as a state of the suc



listed in the First Supplement to the Israeli Securities Law, 1968, and for that purpose only. This marketing document may not be reproduced or used for any other purpose, nor be furnished to any other person other than those to whom copies have been sent. Any offeree who purchases the product is purchasing it according to its own understanding, for its own benefit and on its own account and with no aim or intention of distributing or offering it to other parties. Any offeree who purchases the product has such knowledge, expertise, and experience in financial and business matters as to be capable of evaluating the risks and merits of an investment in the product. Nothing in this marketing document should be considered Investment Advice or Investment Marketing, as defined in the Regulation of Investment Advice, Investment Marketing and Portfolio Management Law, 1995. Within the UK, this material has been issued and approved by GAM London Limited, 8 Finsbury Circus, London EC2M 7GB, authorised and regulated by the Financial Conduct Authority. The Management Company may decide to terminate the marketing arrangements made for the fund(s) in accordance with Article 93a of Directive 2011/61/EU (as applicable). A summary of shareholder rights can be obtained, free of charge, on the internet: www.gam.com/en/policies-and-disclosures.