Monthly Institutional Factsheet



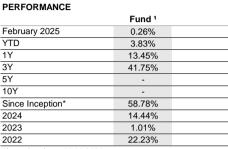
U ACCESS (IRL) Campbell Absolute Return UCITS

Monthly Institutional Factsheet | 28.02.2025

Marketing communication for Professional Investors in Switzerland or Professional Investors as defined by the relevant laws, Fund classification under the Sustainable Financial Disclosure Regulation (SFDR): Article 6

Performance & key metrics

ISIN: IE00BKYBHH48 (B - Share USD) NAV: 158.78 USD



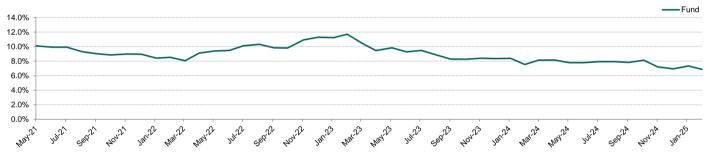
*Inception date : 05.06.2020

The fund is actively managed. Past performance is not a guide to current or future results. See the disclaimer at the end of this document.



* rebased at 100 Source: UBP; data as at 28.02.2025

1 YEAR-ROLLING VOLATILITY



BY SECTOR

Foreign exchange

Total Sector Contribution

Fixed income

Equity indices

Cash equities

Credit

KEY METRICS

	Fund'
Annualised Volatility* %	8.75
Sharpe Ratio*	0.86
Max Drawdown* %	-7.12
² Beta Equities*	-0.17
² Correlation with Equities*	-0.27
Size, in M USD	625.6

^{*}Statistics computed since inception

Source: Campbell & Company Investment Adviser, LLC and UBP; data as at 28.02.2025

Performance Contribution

BY STYLE		
	MTD	YTD
Systematic Macro	0.33%	1.22%
Short-term	0.29%	2.24%
Trend Following	-1.01%	-0.81%
Quantitative Equities	0.66%	1.72%
Total Style Contribution	0.28%	4.38%

Source: Campbell & Company Investment Adviser, LLC; data as at 28.02.2025

Past performance is not a guide to current or future results. See the disclaimer at the end of this document

Performance contribution figures are shown gross of fees. Contributions are estimated.

Source: UBP; data as at 28.02.2025

YTD

1.24%

0.77%

0.29%

0.36%

1.72%

4.38%

MTD

-0.90%

0.67%

0.01%

-0.16%

0.66%

0.28%

¹ Based on B-Share class net of fees, USD, ISIN:IE00BKYBHH48

² Compared to the MSCI World NR (local)

Top 5 Long Positions

Investment name	Asset Class	Dollar risk*
British Pound	Currency	0.3%
Euribor	Fixed income	0.3%
S&P Canada 60 Index	Equity	0.3%
Polish Zloty	Currency	0.3%
Long Gilt	Fixed income	0.3%
Total		1.4%

Source: Campbell & Company Investment Adviser, LLC; data as at 28.02.2025

Top 5 Short Positions

Investment name	Asset Class	Dollar risk*
Australian Dollar	Currency	-0.4%
New Zealand Dollar	Currency	-0.4%
10 Year Treasury Notes	Fixed income	-0.3%
Canadian Dollar	Currency	-0.3%
Osaka Nikkei	Equity	-0.2%
Total		-1.6%

Source: Campbell & Company Investment Adviser, LLC; data as at 28.02.2025

Top 5 Contributors / Detractors

MAIN CONTRIBUTORS

Name	Asset Class	MTD Contribution*
New Zealand Dollar	Currency	0.4%
Australian Dollar	Currency	0.4%
IBEX Index	Equity	0.4%
Euribor	Fixed income	0.3%
Japan Government Bond OSE	Fixed income	0.2%

Name	Asset Class	YTD Contribution*
Canadian Bond	Fixed income	0.8%
Japan Government Bond OSE	Fixed income	0.7%
IBEX Index	Equity	0.7%
Euribor	Fixed income	0.6%
Brazilian Real	Currency	0.5%

MAIN DETRACTORS

Name	Asset Class	MTD Contribution*
US 10 Year Treasury Notes	Fixed income	-0.9%
US Treasury Bond	Fixed income	-0.5%
Three-Month SOFR	Cash	-0.4%
SFE SPI 200	Equity	-0.3%
Euro	Currency	-0.2%

Name	Asset Class	YTD Contribution*
US 10 Year Treasury Notes	Fixed income	-0.8%
Mexican Peso	Currency	-0.5%
Three-Month SOFR	Cash	-0.4%
US Treasury Bond	Fixed income	-0.4%
Euro	Currency	-0.3%

Source: Campbell & Company Investment Adviser, LLC; data as at 28.02.2025

Past performance is not a guide to current or future results. See the disclaimer at the end of this document

Portfolio Exposure

BY ASSET CLASS (NET)

Component		
risk*	VaR**	
29.1%	0.5%	
36.0%	0.7%	
1.9%	0.2%	
32.2%	0.6%	
0.9%	0.3%	
100.0%	0.9%	
	risk* 29.1% 36.0% 1.9% 32.2% 0.9%	

ASSET CLASS SENSITIVITY***

FX	FI	EQ	Credit	
-0.5%	0.2%	0.2%	-0.2%	

MARGIN TO EQUITY

Margin to equity	15.3%

Source: Campbell & Company Investment Adviser, LLC; data as at 28.02.2025

Credit Default Swap (CDS): A credit derivative transaction in which two parties enter into an agreement, whereby one party (the Protection Buyer) pays the other party (the Protection Seller) periodic payments for the specified life of the agreement. The Protection Seller makes no payment unless a credit event relating to a predetermined reference asset occurs. If such an event occurs, it triggers the Protection Seller's settlement obligation, which can be either cash or physical.

^{*}Volatility-normalized measure showing positions in terms of risk per unit of capital.

^{*}Volatility-normalized measure showing positions in terms of risk per unit of capital.

^{*}Performance contribution figures are shown gross of fees.

^{*} Component Risk is a calculation that partitions the variance of a portfolio into components that sum to unity.

^{**}Expressed in terms of component VaR which is the contribution of each sub-group to the total VaR of the portfolio. Sum of component VaR will equal the total portfolio VaR.

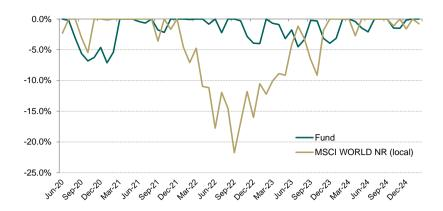
^{***} Positions shown in dollar risk terms. Dollar risk (\$risk) is a measure of a position in terms of risk per unit of capital. This measure allows a comparison of positions across markets which differ in volatility and contract size. It is calculated as the number of contracts * market risk (in unit of \$/contract) / capital (in \$). Market risk used here is roughly twice the standard deviation. As an example, a \$risk of 0.2% can be interpreted as "we expect the market PnL will move by 0.2% over a two-day period, given the normal movement of price action." Please note that foreign exchange (FX) positioning is shown as the aggregate FX forward position vs. USD, i.e., short FX is net long USD. "Credit" represents the fund's aggregate position in credit default swap indices and is shown in terms of exposure to protection. I.e., a short position is a short protection (protection seller), it means you are long credit. Please see below for further details on credit default swaps.

Historical Analysis

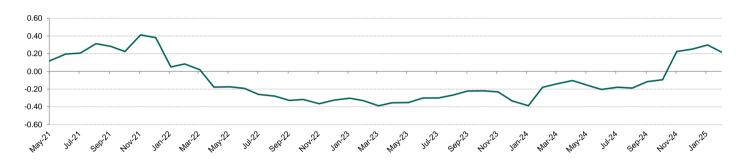
DRAWDOWN ANALYSIS

Peak	Trough	Drawdown	Recovery Time	Recovery Date
30.06.2020	29.01.2021	-7.12%	2	31.03.2021
28.02.2023	31.07.2023	-4.51%	7	29.02.2024
30.09.2022	31.01.2023	-3.99%	1	28.02.2023
30.06.2022	29.07.2022	-2.23%	1	31.08.2022
31.08.2021	29.10.2021	-2.17%	1	30.11.2021
28.03.2024	28.06.2024	-2.09%	1	31.07.2024
30.09.2024	29.11.2024	-1.50%	2	31.01.2025
29.04.2022	31.05.2022	-0.83%	1	30.06.2022
28.05.2021	30.07.2021	-0.67%	1	31.08.2021
31.01.2022	28.02.2022	-0.08%	1	31.03.2022

Source: UBP; data as at 28.02.2025

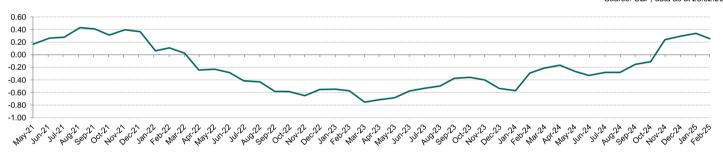


12 MONTH BETA EQUITY EVOLUTION



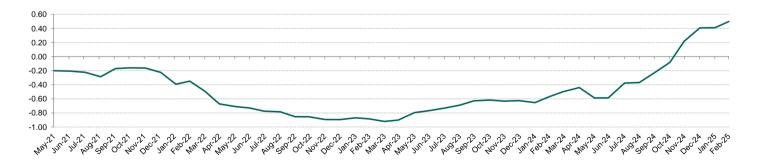
12 MONTH CORRELATION EQUITY EVOLUTION

Source: UBP; data as at 28.02.2025



• 12 MONTH CORRELATION BOND EVOLUTION

Source: UBP; data as at 28.02.2025



General Information

Name	U ACCESS (IRL) Campbell Absolute Return UCITS	ISIN ⁴ (main share class)	B USD: IE00BKYBHH48 B GBP: IE00BKYBHL83 B EUR: IE00BKYBHJ61 B CHF: IE00BKYBHK76
Legal form	Irish open-ended umbrella investment company with variable capital and segregated liability between sub-funds. UCITS compliant	Bloomberg Ticker ⁴ (main share class)	B USD: UARUBUS ID B EUR: UARUBEU ID B CHF: UARUBCH ID B CHF: UARUBCH ID
Base Currency	USD	Portfolio Manager	Campbell & Company Investment Adviser, LLC
Hedged Share Classes	EUR, CHF, GBP, SEK	Principal Investment Manager	Union Bancaire Privée, UBP SA
NAV Valuation Frequency	Daily	Management Company	Carne Global Fund Managers (Ireland) Limited
Inception date	05/06/2020	Depositary Bank	BNY Mellon Trust Company (Ireland) Limited
Subscription / Redemption	Daily, with 2 business days notice	Administrator	BNY Mellon Fund Services (Ireland) Designated Activity Company
Fees Structure (main share class)	1.05% Management Fee ¹ ; 15% Performance Fee with HWM ² , no hurdle	Auditor	KPMG
Registered Countries ³	BE, CH, DE, ES, FI, FR, IE, IT, LU, NL, SE, UK, KR, SG		

^{*}Inception date corresponds to when the fund was launched

Disclaimer

This is a marketing document and is intended for informational and/or marketing purposes only. It is intended to be used only by the person(s) to whom it was delivered. It may not be reproduced (in whole or in part) or delivered, given, sent, or in any other way made accessible, to any other is a marketing occurrient and is interfaced on informational and/or marketing purposes only. It is interfaced to be used only by the pesson(s) to whom it was delivered, it may not be reproduced in whole or in party or delivered, given, sent, or in any other way made accessions, to any only the price of which it would be unlawful to direct such a document. In particular, this document may not be distributed in the United States of America and/or to US persons (including US citizens residing outside the United States of America). This document has not been produced by UBP's financial which it would be unlawful to direct such a document. In particular, this document may not be distributed in the United States of America analysis and is not to be considered financial research. It is not subject to any guidelines on financial research and indical research and indical analysis. Resonable efforts have been made to ensure that the content of this document has based on information and data obtained from reliable sources. However, UBP has not verified the information from third sources in this document and does not guarantee its accuracy or completeness. UBP makes no representations, provides no warranty, and gives no undertaking, express or implied, regarding any of the information, projections or opinions contained herein, nor does it accept any liability whatsoever for any errors, omissions, or misstatements. The information contained herein is subject to change without prior notice. UBP gives no undertaking to update this document or to correct any inaccurates in it which may become apparent may refer to the past performance of investment interests. Past performance of investment interests. Past performance is not reformance in a contract of the value of investment interests. Past performance of investment interests. Past performance is not reformance in a contract of the value of investment interests. Past performance is not risk and investors and past performance is not risk and investor and past performance is not risk and investor and past performance is not risk and investor and past performance is not risk and investors and past performance is not referred to the past performance in a risk and investors and past performance is not restored. The past performance is not risk and investors and past performance is not restored. The past performance is not risk and investors and past performance is not read to the past performance in a risk and investor and past performance is not read to the past performance is not risk and investor and past past performance is not read to the past performanc returns. All statements ofter than statements of historical fact in this document are "forward-looking statements". Forward-looking statements do not guarantee future performances. The financial projections included in this document do not constitute forecasts or budgets; they are purely illustrative examples based on a series of current expectations and assumptions which may not eventuate. The actual performance, results, financial conditions and prospects of an investment interest may differ materially from those expressed or implied by the forward-looking statements in this document as the projected or targeted returns are inherently subject to significant economic, market and other uncertaints that may adversely affect performance. UEP also disclaims any obligation to update forward-looking statements, as a result of new informance. USH as docidarions any obligation to update forward-looking statements, as a result of new informance. USH as docidarions and obligations to update forward-looking statements as a result of new informance. USH as docidarions and obligation to update forward-looking statements as a result of new informance. USH as docidarions and obligation to update forward-looking statements as a result of new informance. USH as a financial projection of included in this document should not be construed as any form of advice or recommendation to purchase or sell any security or funds. It does not replace a prospectus or any other legal documents, which can be obtained free of charge from the registered office of a fund or from UBP. The opinions herein do not take into account individual investors' circumstances, objectives, or needs. Each investor must make their own independent decision regarding any securities or financial instruments mentioned herein and should independently determine the merits or suitability

Investors are invited to carefully read the product features, risk warnings and the regulations set out in the prospectus or other legal documents and are advised to seek professional counsel from their financial, legal and tax advisors. In addition, the tax treatment of any investment in the fund(s) mentioned herein depends on each individual investor's circumstances The tax treatment of any investment in a fund depends on the investor's individual circumstances and may be subject to change in the future. This document should not be deemed an offer or a solicitation to buy, subscribe to, or sell any currency, funds, products, or financial instruments, to make any investment, or to participate in any particular trading strategy in any jurisdiction where such an offer or solicitation would not be authorised, or to any person to whom it would be unlawful to make such an offer or solicitation. Telephone calls to the telephone number stated in this document may be recorded. UBP will assume that callers to this number consent to this recording. Pursuant to Regulation (EU) 2019/2088 of the European Parliament and of the Council of 27 November 2019 on social and in the properties of the response funities scale in this obcurrent may be recovered. Deep with assume fund called social social recovering the recovering of the re

UBP relies on information and data collected from third-party ESG data providers (the "ESG Parties"). Although UBP applies a proven process for selecting such ESG Parties, this data may prove to be incorrect or incomplete. UBP's processes and proprietary ESG methodology may not necessarily appropriately capture ESG risks. Indeed, to date, data related to sustainability risks or PAIs are either not available or not yet systematically and fully disclosed by issuers, may be incomplete and may follow various differing methodologies. Most of the information on ESG factors is based on historical data that may not reflect the future ESG performance or risks of the investments. Although the ESG Parties obtain information from sources they consider reliable, none of the ESG Parties warrants or guarantees the originality, accuracy and/or completeness of any data herein. None of the ESG Parties makes any express or implied warranties of any kind, and the ESG Parties hereby expressly disclaim all warranties of merchantability and fitness for a particular purpose, with respect to any data herein. None of the ESG Parties shall have any liability for any errors or omissions in connection with any data herein. Further, without limiting any of the foregoing, in no event shall any of the ESG Parties accept any liability for any direct, indirect, special, punitive, consequential or any other damages (including lost profits) even if notified of the possibility of

Any subscriptions not based on the funds' latest prospectus, Pre-Contractual Template (PCT) (when applicable), KIDs or KIIDs (as appropriate), annual or semi-annual reports or other relevant legal documents (the "Funds' Legal Documents") shall not be acceptable. The Swiss representative is 1741 Fund Solutions AG, Burggraben 16, 9000 St. Gallen, Switzerland. The Swiss paying agent is Telloo AG, Bahnhofstrasses 4, 6430 Schwyz, Switzerland. The Funds Legal Documents may be obtained free of charge from Union Bancaire Privée, UBP SA, 959 rue du Rhône, P.O. Box 1320, 1211 Geneva 1, Switzerland, as well as from the Swiss representative. The KIDs are also available on UBP's website, https://www.ubp.com/en/asset-management/funds, in the local language of each country where the share class is registered. The English version of the fund prospectus is available on www.ubp.com. The summary of investor rights associated with an investment is available on unaugements made for the marketing of its collective investment undertakings in accordance with Article 93a of Directive 2009/65/EC.

This content is being made available in the following countries:
Switzerland: UBP is authorised and regulated in Switzerland by the Swiss Financial Market Supervisory Authority (FINMA). The head office is Union Bancaire Privée, UBP SA, 96-98 rue du Rhône, P.O. Box 1320, 1211 Geneva 1, Switzerland.ubp@ubp.com | www.ubp.com United Kingdom: UBP is authorised in the United Kingdom by the Prudential Regulation Authority (PRA) and is subject to regulation by the Financial Conduct Authority (FCA) and limited regulation by the PRA.

France: Sales and distribution are carried out by Union Bancaire Gestion Institutionnelle (France) SAS, a management company licensed by the French Autorité des Marchés Financiers, licence n° AMF GP98041. 116, av. des Champs Elysées I 75008 Paris, France I T +33 1 75 77 80 80 I Fax +33 1 44 50 16 19 www.ubpamfrance.com

Lexembourg: through UBP Asset Management (Europe) S.A., a Management Company authorised under Chapter 15 of the Law of 17 December 2010 relating to undertakings for collective investment (the "2010 Law") and an Alternative Investment Fund Manager authorised under the Law of 12 July 2013 (the "AIFM Law"), which manages undertakings for collective investment subject to Part I of the 2010 law and other types of funds which qualify as alternative investment funds. 8, rue Henri M.Schnadt, L-2530 Luxembourg, Grand Duchy of Luxembourg T +352 228 007-1 F +352 228 007 221.

Hong Kong: UBP Asset Management Asia Limited ("UBP AM Asia") is licensed with the Securities and Futures Commission (CE No.: AOB278) to carry out Type 1 – Dealing in Securities, Type 4 – Advising on Securities and Type 9 – Asset Management regulated activities. The document is intended only for Institutional, Corporate or Individual Professional Investors and not for public distribution. The contents of this document have not been reviewed by the Securities and Futures Commission ("SFC") in Hong Kong, This product is not authorized by the SFC. The contents of this document and any attachments/links contained in it are for general information only and are not advice. The information does not take into account your specific investment objectives, financial situation and investment needs and is not designed as a substitute for professional advice. You should seek independent professional advice regarding the suitability of an investment product, taking into account your specific investment objectives, financial situation and investment needs before making an investment. The contents of this document and any attachments/links contained in it have been obtained from sources believed to be reliable, but not guaranteed.

Singapore: This document is intended only for (a) accredited investors as defined under section 4A(1)(a) of the Securities and Futures Act 2001 of Singapore ("SFA") read with regulation 2 of the Securities and Futures (Classes of Investors) Regulations 2018, and (b) institutional investors as defined under section 4A(1)(c) of the SFA read with regulation 3 of the Securities and Futures (Classes of Investors) Regulations 2018 and the Securities and Futures (Prescribed Specific Classes of Investors) Regulations 2005. Notwithstanding that the relevant income or wealth criteria prescribed under the definition of "accredited investor" in section 4A(1)(a) of the SFA and regulation 2 of the Securities and Futures (Classes of Investors) Regulations 2018 may be satisfied, only persons who have expressly consented (or are deemed to have consented) to being treated as accredited investors can be considered to be accredited investors. Persons other than accredited investors or institutional investors under the SFA must not act upon or rely upon any of the information in this document. This document has not been registered as an information memorandum with, nor reviewed by, the Monetary Authority of Singapore ("MAS"). Accordingly, this document and any other document or material in connection with the offer or sale, or invitation for subscription or purchase, or this product may not be circulated or distributed, nor may the product be effered or sold, or be made the subject of an invitation for subscription or purchase, whether directly or indirectly, to persons in Singapore other than (i) to institutional investors under Section 274 or 304 of the SFA, (ii) to relevant persons pursuant to Section 275(1) or 305(1), or any person pursuant to Section 275(1A) or 305(2) of the SFA, and in accordance with the conditions specified in Section 275 or 305 of the SFA, or (iii) otherwise pursuant to, and in accordance with the conditions of, any other applicable provision of the SFA. Any dealings with accredited investors and institutional

investors in Singapore shall be exclusively conducted by an entity duly licensed and/or regulated in Singapore by MAS.

By accepting this document and any other material in relation to this product, the recipient represents and warrants his/hers/its eligibility to receive such document under the restrictions set forth above and agrees to be bound by the restrictions accordingly.

Jacobian and a control of the property of the company of the control of the property of the control of the property of the pro

¹ Includes the Portfolio Manager Fee and the Investment Manager Fee

³We remind you that depending on the country, certain share classes may or may not be registered. Please inform yourself about them before any subscription. Subscriptions to shares of the Fund can only be made on the basis of the current Key Information Document (KID) or Key Investor Information Document (KIID as appropriate), the full prospectus of the Fund, accompanied by the latest available audited annual report and the latest semi-annual report, if published thereafter and available from the fund's headquarters, the general distributor (Union Bancaire Privée, UBP SA, Geneva), or from the local representative for their country.

⁴ Other share classes are available