GAM Star Disruptive Growth R Hdg EUR Acc

Marketing Material - Data as of 31.05.2025 NAV per share EUR 16.1158

Fund description

Investment objective and overview

The investment objective of the Fund is to achieve capital appreciation. The Fund seeks to achieve this objective through investing primarily in equity and equity related securities (such as warrants and rights issues) of companies listed on or dealt in Recognised Markets worldwide, and up to 10% of its net assets in unlisted equities, in each case which demonstrate long term growth opportunities within sectors whose business models are driven by new technologies.

Opportunities

The Fund invests in a broadly diversified equity universe and seeks opportunities for returns wherever they exist

The objective is to identify the potential investments that, in the Investment manager's opinion, are attractive and could generate positive

A highly qualified and experienced management team actively manages the Fund on the basis of a fundamental valuation approach

Capital at Risk: All financial investments involve an element of risk. Therefore, the value of the investment and the income from it will vary and the initial investment amount cannot be guaranteed

Concentration Risk: Concentration in a limited number of securities and industry sectors may result in more volatility than investing in broadly

Counterparty / Derivatives Risk: If a counterparty to a financial derivative contract were to default, the value of the contract, the cost to replace it and any cash or securities held by the counterparty to facilitate it, may be lost.

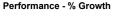
Currency Risk - Non Base Currency Share Class: Non-base currency share classes may or may not be hedged to the base currency of the Fund. Changes in exchange rates will have an impact on the value of shares in the Fund which are not denominated in the base currency. Where hedging strategies are employed, they may not be fully effective. **Equity:** Investments in equities (directly or indirectly via derivatives) may be subject to significant fluctuations in value

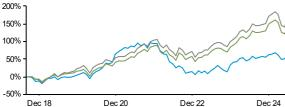
Special Country Risk / China: Changes in China's political, social or economic policies may significantly affect the value of the Fund's investments. China's tax law is also applied under policies that may change without notice and with retrospective effect.

List Not Exhaustive: This list of risk factors is not exhaustive. Please refer to the relevant Fund's prospectus.

Fund performance

Performance in	%				Cumula	ative				Α	nnualised	
	YTD	1M	3M	6M	1Y	2Y	3Y	5Y	Since launch	3Y	5Y	Since launch
Fund	-2.32	6.56	-0.80	-0.96	7.63	36.45	17.77	40.02	61.16	5.60	6.96	7.32
Benchmark	-5.54	8.88	-4.89	-3.25	11.59	40.50	54.23	99.14	162.86	15.54	14.75	15.38
Benchmark 2	-5.54	8.88	-4.89	-3.25	11.59	40.50	54.23	99.14	141.78	15.54	14.75	13.97
Rolling performa	ance											
May - May (%)			2020 - 2	021	2021	- 2022	2	022 - 2023	20	23 - 2024	2	024 - 2025
Fund			60	.91		-26.11		-13.69		26.78		7.63
Benchmark			28	3.06		0.83		9.77		25.90		11.59
Benchmark 2			28	3.06		0.83		9.77		25.90		11.59

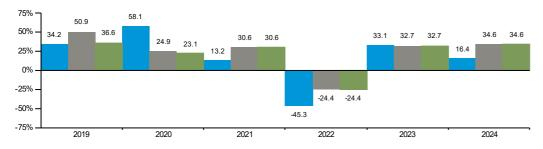




Fund statistics

Statistic	Fund Be	enchmark	Benchmark 2					
Annualised standard deviation (%)	20.83	18.44	18.44					
Beta	0.94	n.a.	n.a.					
Correlation	0.84	n.a.	n.a.					
Sharpe ratio**	0.13	0.63	0.63					
Tracking error (%)	11.34	n.a.	n.a.					
* Computed over 3 years **Risk free rate is Average EUR 1 Month Deposit Rate								

Calendar year performance in %



Risk profile



Fund facts

Fund management company: Bridge Fund

Management Limited

Investment management company: GAM International Management Limited
Fund managed by: Paul Markham Legal structure: PLC (IE)

Domicile: Ireland

Benchmark: MSCI World Growth in EUR Gross Total Return

Benchmark 2: MSCI World Growth in EUR Gross Total Return

IA Sector: Global Inception date of the fund: 01.02.2011

Inception date of the class: 30.08.2018 Total fund assets: EUR 91.29 m Base currency of the class: EUR Currency hedging: hedged against base currency

Min investment of the class: EUR 10,000 Dealing day: Daily

Subscriptions (Cut off): Daily (12:00 GMT) Redemptions (Cut off): Daily (12:00 GMT) Investment manager and sponsor fees: 0.65% Please see the current fund prospectus for further details on fees and charges Ongoing charge: 0.85%, 31.12.2024

Performance fee calculation methodology: 10% of any Share Class Return above the MSCI World Growth Index, subject to a High Water Mark.

Performance fee: 0.00%, 30.06.2024

ISIN: IE00BG0S3Z18 Bloomberg: GSTRHEA ID SEDOL: BG0S3Z1 Valoren: 43199364 WKN: A2N4CF

Data sources: RIMES, Bloomberg

Contact details

Bridge Fund Management Limited Percy Exchange. 8/34 Percy Place, Dublin 4, D04 P5K3, Ireland Tel: +353 (0)1 6093927 Dealing +353 (0)1 6093974 Freephone: 0800 919 927 (UK only)

For updates on this fund see www.gam.com, Access may be subject to certain restrictions.

Key to charts and tables:

Fund: GAM Star Disruptive Growth R Hdg EUR Acc Benchmark: MSCI World Growth in EUR Gross Total Return Benchmark 2: MSCI World Growth in EUR Gross Total Return

Past performance is not an indicator of future performance and current or future trends. The performance values refer to the net asset value and are calculated without the commission and costs incurred on issue, redemption or swapping (e.g. transaction and custody costs of the investor). The fund does not include the security of capital which is characteristic of a deposit with a bank or building society. The indications are based on figures denominated in EUR. If this currency is different from the currency of the country in which the investor is resident, the return may increase or decrease as a result of currency fluctuations. Indices cannot be purchased directly

Before subscribing, please read the prospectus and the KID/KIID which are available at www.gam.com or from your distributor.

Benchmark: Until 20.01.2020 MSCI World Information Technology Index.





Asset allocation

Top 10 holdings



Semiconductors & Semiconductor Equipment 14.34% Software & Service 12.89% 11.24% Media & Entertainment Financial Services Consumer Durables & Apparel 1.76% 4.88% Consumer Discretionary Distribution & Retail Health Care Equipment & Services 4.82% 4.24% Technology Hardware & Equipment 9.46% 4.06% Transportation 1.249 Automobiles & Components 2.92% 2.89% Others 27.29% 9.61%

Liquidity

0% 5% 10%

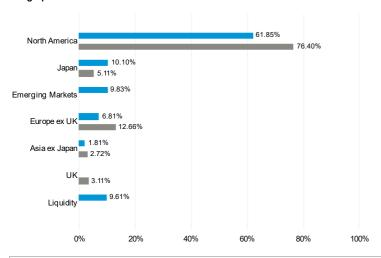
15%

20% 25% 30%

35%

Industry breakdown

Geographic breakdown



Key to charts and tables:

Fund: GAM Star Disruptive Growth R Hdg EUR Acc Benchmark: MSCI World Growth in EUR Gross Total Return

Allocations and holdings are subject to change. Geographic breakdown is classified using Global Equity Region. Past performance is not an indicator of future performance and current or future trends.

Glossary

High water mark: the high water mark principle establishes a cap on or allows for a potential rise in performance fees. According to this principle, the investment fund manager only receives the relevant remuneration when the fund exceeds the highest level of return that it has ever achieved. **Ongoing charge:** the ongoing charge is a measure of the annual expenses incurred by a fund and is expressed as a percentage. It allows an accurate comparison of the costs of funds from different

Ongoing charge: the ongoing charge is a measure of the annual expenses incurred by a fund and is expressed as a percentage. It allows an accurate comparison of the costs of funds from different companies to be made.

Risk rating: The summary risk indicator is a combination of a market risk measure and credit risk measure. The market risk measure is based on an annualized volatility measure, calculated over the last 5 years of history if available. Where 5 years' performance history is not available the data is supplemented by proxy fund, benchmark data or a simulated historical series as appropriate. This profile is determined using historical data, as such may not be a reliable indication for the future risk profile. The credit risk measure is assessing credit and concentration risk within the portfolio. The indicators are not guaranteed and may shift over time. The lowest category does not mean 'risk free'.

Important legal information

Source GAM, unless otherwise stated, (Where applicable and, unless otherwise noted, performance is shown net of fees, on a NAV to NAV basis) CAM has not independently verified the information from other sources and GAM gives on assurance, expressed or implied, as to whether such information is accurate, true or complete. This document is not intended for distribution to rouse by persons or entities with nationality of or with their residence, domicile or registered office in a State or Country in which such distribution, publication, making available or use is contrary to laws or other regulations. The responsibility for the further use of fund descriptions contained in this document lies solely with the intermediary. Nothing contained herein constitutes investment, legal, at or other advice, nor is it to be solely relied on in making an investment or other decision. This document makes a marketing maletral. The views expressed herein are those of the manager at the time and are subject to change. The price of shares may go down as well as up and the price will depend on fluctuations in financial markets outside GAM's control. As a result an investor may not get back the amount invested. Past performance is not indicative of thurse performance and reference to a security is not a recommendation to buy or sell that security. Allocations and holdings are subject to change. This document is a mere advertisement and not an invitation to invest in any GAM product or strategy. Investments should only be made after at horough reading of the current prospectus, the collective investment agreement (Controlate Linda). He will be additionable of association/investment regulations/company agreement (corporate funds). He key information Document (KID/KIID, BiB or similar) and the current annual and semi-annual reports (the legal documents), as well as after consulting an independent finance and tax specialist. The legal documents can be obtained fine the Scurities Act and the Current fund prospectus. Shares of the fund have



Financial Services and Markets Act 2000: Copies of the legal documents can be obtained in English, free of charge, from the Facilities Agent GAM Sterling Management Limited, 8 Finsbury Circus, London EC2M 7GB (authorised and regulated by the FCA) or on the internet at www.gam.com. Investments in the funds are not protected by the Financial Services Compensation Scheme. ITALY: This document is destined exclusively for internal use by intermediaries appointed by GAM and/or institutional or qualified investors and shall not be passed on to third parties. Particularly, this document shall not be used as advertising material for public distribution or any other kind of public offering of the funds, their sub-funds or share categories. The Prospectus, the Key Information Document/Key Investor Information Document on the Internet at www.gam.com. ASIA PACIFIC: In other countries in Asia Pacific, this material should only be distributed in accordance with the applicable laws in the relevant jurisdiction. HONG KONG: In Hong Kong, this material is restricted to professional investors (as defined in the Securities and Futures Ordinance (Cap 571) only, JAPAN: In Japan, the funds mentioned herein are not registered for public sale or private placement (except for some of the funds, if applicable) pursuant to the Law on Investment Trusts and Investment Companies and shall not be disclosed publicly pursuant to the Financial Instruments and Exchange Act (the FIEA). Therefore, none of the Shares of the funds mentioned herein may be solicited in Japan or to residents in Japan about the funds mentioned herein. SINGAPORE: In Singapore, this material is limited to institutional investors (as defined in the Securities and Futures Act (Cap.289)) ('SFA') only and does not constitute to an offer to subscribe for shares in any of the funds mentioned herein. OR for restricted recognized schemes: In Singapore, shares of the fund may only be offered to institutional and accredited investors (as defined in the Securities and Futures Act (Cap