GAM China Evolution Equity R USD Acc

Marketing Material - Data as of 31.05.2025 NAV per share USD 106.17

Fund description

Investment objective and overview

The fund aims to provide long-term capital growth by investing in Chinese equities and capturing evolving growth opportunities in the Chinese market. The active investment approach is based on bottom-up stock selection with in-depth company analysis and top-down portfolio construction taking into consideration sector attractiveness and broader macro trends. The fund is suitable for long-term oriented investors who wish to participate in an active, unconstrained investment strategy.

Opportunities

The Fund invests in a broadly diversified equity universe and seeks opportunities for returns wherever they exist.

The Fund gives investors easy access to the emerging markets. Many of these countries may offer attractive potential returns in various asset

The objective is to identify the potential investments that, in the Investment manager's opinion, are attractive and could generate positive

opportunities for investors.

A highly qualified and experienced management team actively manages the Fund on the basis of a fundamental valuation approach.

Risk factors

Capital at Risk: All financial investments involve an element of risk. Therefore, the value of the investment and the income from it will vary and the initial investment amount cannot be guaranteed.

Credit Risk / Structured Products: Should the counterparty to a structured note default, the value of those structured notes may be nil.

Currency Risk: The value of investments in assets that are denominated in currencies other than the base currency will be affected by changes in

the relevant exchange rates which may cause a decline.

Currency Risk - Non Base Currency Share Class: Non-base currency share classes may or may not be hedged to the base currency of the Fund. Changes in exchange rates will have an impact on the value of shares in the Fund which are not denominated in the base currency. Where hedging strategies are employed, they may not be fully effective.

Equity: Investments in equities (directly or indirectly via derivatives) may be subject to significant fluctuations in value

Liquidity Risk: Some investments can be difficult to sell quickly which may affect the value of the Fund and, in extreme market conditions, its ability to meet redemption requests

Market Risk / Emerging Markets: Emerging markets will generally be subject to greater political, market, counterparty and operational risks.

Onshore Renminbi Currency Risk: Currency control decisions made by the Chinese government could affect the value of the fund's investments and could cause the fund to defer or suspend redemptions of its shares.

Shanghai-Hong Kong Stock Connect / Shenzhen Connect Risk: The Fund may be investing in China A Shares via the Shanghai - Hong Kong

Stock Connect or Shenzhen Connect which may entail additional clearing and settlement, regulatory, operational and counterparty risks.

Single Country Risk: Investment in companies of a single country may be subject to greater political, social, economic and tax risks and may be

more volatile than investments in more broadly diversified funds. Local tax law may change retrospectively and without notice.

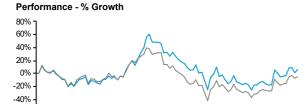
Special Country Risk / China: Changes in China's political, social or economic policies may significantly affect the value of the Fund's investments.

China's tax law is also applied under policies that may change without notice and with retrospective effect.

List Not Exhaustive: This list of risk factors is not exhaustive. Please refer to the relevant Fund's prospectus

Fund performance

III 76 Cumulative						nnualised	sed				
YTD	1M	3M	6M	1Y	2Y	3Y	5Y	Since launch	3Y	5Y	Since launch
10.58	4.68	-2.17	11.79	20.99	25.96	0.35	12.15	6.17	0.12	2.32	0.81
13.13	2.74	0.30	16.17	26.55	31.93	12.47	-0.04	-4.74	4.00	-0.01	-0.65
nce											
		2020 - 2021		2021 - 2022		2022 - 2023		2023 - 2024		2024 - 2025	
		56	.76		-28.71		-20.33		4.10		20.99
		38	.70		-35.92		-14.75		4.25		26.55
	YTD 10.58	YTD 1M 10.58 4.68 13.13 2.74	YTD 1M 3M 10.58 4.68 -2.17 13.13 2.74 0.30 INCE 2020 - 20 56	YTD 1M 3M 6M 10.58 4.68 -2.17 11.79 13.13 2.74 0.30 16.17 Ince	YTD 1M 3M 6M 1Y 10.58 4.68 -2.17 11.79 20.99 13.13 2.74 0.30 16.17 26.55 Ince 2020 - 2021 2021 56.76 2021	YTD 1M 3M 6M 1Y 2Y 10.58 4.68 -2.17 11.79 20.99 25.96 13.13 2.74 0.30 16.17 26.55 31.93 ance 2020 - 2021 2021 - 2022 56.76 -28.71	YTD 1M 3M 6M 1Y 2Y 3Y 10.58 4.68 -2.17 11.79 20.99 25.96 0.35 13.13 2.74 0.30 16.17 26.55 31.93 12.47 Ince 2020 - 2021 2021 - 2022 2 56.76 -28.71	YTD 1M 3M 6M 1Y 2Y 3Y 5Y 10.58 4.68 -2.17 11.79 20.99 25.96 0.35 12.15 13.13 2.74 0.30 16.17 26.55 31.93 12.47 -0.04 Ince 2020 - 2021 2021 - 2022 2022 - 2023 56.76 -28.71 -20.33	YTD 1M 3M 6M 1Y 2Y 3Y 5Y Since launch 10.58 4.68 -2.17 11.79 20.99 25.96 0.35 12.15 6.17 13.13 2.74 0.30 16.17 26.55 31.93 12.47 -0.04 -4.74 Ince 2020 - 2021 2021 - 2022 2022 - 2023 20 56.76 -28.71 -20.33	YTD 1M 3M 6M 1Y 2Y 3Y 5Y Since launch 3Y 10.58 4.68 -2.17 11.79 20.99 25.96 0.35 12.15 6.17 0.12 13.13 2.74 0.30 16.17 26.55 31.93 12.47 -0.04 -4.74 4.00 Ince 2020 - 2021 2021 - 2022 2022 - 2023 2023 - 2024 56.76 -28.71 -20.33 4.10	YTD 1M 3M 6M 1Y 2Y 3Y 5Y Since launch 3Y 5Y 10.58 4.68 -2.17 11.79 20.99 25.96 0.35 12.15 6.17 0.12 2.32 13.13 2.74 0.30 16.17 26.55 31.93 12.47 -0.04 -4.74 4.00 -0.01 Ince 2020 - 2021 2021 - 2022 2022 - 2023 2023 - 2024 20 56.76 -28.71 -20.33 4.10



Dec 20

Fund statistics'

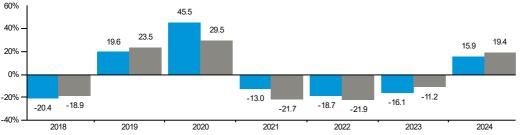
Deposit Rate

Statistic	Fund	Benchmark
Annualised standard deviation (%)	32.06	31.88
Beta	0.99	n.a.
Correlation	0.99	n.a.
Sharpe ratio**	-0.14	-0.02
Tracking error (%)	5.39	n.a.
* Computed over 3 years		
**Risk free rate is Average USD 1 Month		

Calendar year performance in %

Dec 18

-60%



Dec 24

Risk profile

Lower risk	Higher risk					
Typically lower rewards	Typically higher rewards					
1 2 3 4	5 6 7					

Fund facts

Fund management company: FundRock Management Company S.A

Investment management company: GAM International Management Limited, GAM Investment Management (Switzerland) AG

Fund managed by: Jian Shi Cortesi Legal structure: SICAV (LU) - Partie I

Domicile: Luxembourg
Benchmark: MSCI China in USD Net Total Return

IA Sector: China/Greater China Inception date of the fund: 02.12.2013 Inception date of the class: 22.12.2017 Total fund assets: USD 60.3 m Base currency of the class: USD

Currency hedging: not hedged against base

currency

Dealing day: Daily

Subscriptions (Cut off): Daily (Notice 1 BD 15:00

Redemptions (Cut off): Daily (Notice 1 BD 15:00

Management fee: 0.75%

Please see the current fund prospectus for further details on fees and charge Ongoing charge: 1.07%, 31.12.2024 ISIN: LU1736691863

Bloomberg: GAMCERU LX Valoren: 39545097 WKN: A2H9S3

Data sources: RIMES, Bloomberg

Contact details

FundRock Management Company S.A Airport Centre, 5 Heienhaff, L-1736 Senningerberg Luxembourg Tel: +352 (0)2 6484401

For updates on this fund see www.gam.com. Access may be subject to certain restrictions.

Key to charts and tables:

Fund: GAM China Evolution Equity R USD Acc Benchmark: MSCI China in USD Net Total Return

Dec 22

Past performance is not an indicator of future performance and current or future trends. The performance values refer to the net asset value and are calculated without the commission and costs incurred on issue, redemption or swapping (e.g. transaction and custody costs of the investor). The fund does not include the security of capital which is characteristic of a deposit with a bank or building society. The indications are based on figures denominated in USD. If this currency is different from the currency of the country in which the investor is resident, the return may increase or decrease as a result of currency fluctuations. Indices cannot be purchased directly

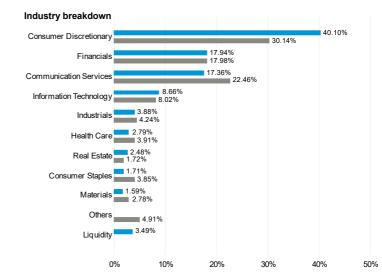
Before subscribing, please read the prospectus and the KID/KIID which are available at www.gam.com or from your distributor.



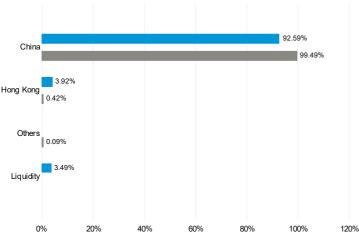
Asset allocation

Top 10 holdings

Name	% of Fund
Tencent Holdings Ltd	9.53
Alibaba Group Holding Ltd	8.91
Xiaomi Corp	3.79
Trip.com Group Ltd	3.68
BYD Co Ltd	3.51
China Merchants Bank Co Ltd	3.38
TAL Education Group (ADR)	3.28
JD.com Inc	3.03
Meituan	2.87
China Galaxy Securities Co Ltd	2.82
Total	44.80



Geographic breakdown





Fund: GAM China Evolution Equity R USD Acc Benchmark: MSCI China in USD Net Total Return

Allocations and holdings are subject to change. Geographic breakdown is classified using country of risk. Past performance is not an indicator of future performance and current or future trends.

Glossary

Ongoing charge: the ongoing charge is a measure of the annual expenses incurred by a fund and is expressed as a percentage. It allows an accurate comparison of the costs of funds from different companies to be made.

companies to be made.

Risk rating: The summary risk indicator is a combination of a market risk measure and credit risk measure. The market risk measure is based on an annualized volatility measure, calculated over the last 5 years of history if available. Where 5 years' performance history is not available the data is supplemented by proxy fund, benchmark data or a simulated historical series as appropriate. This profile is determined using historical data, as such may not be a reliable indication for the future risk profile. The credit risk measure is assessing credit and concentration risk within the portfolio. The indicators are not guaranteed and may shift over time. The lowest category does not mean 'risk free'.

Important legal information

Sources CAM, unless otherwise stated, (Where applicable and, unless otherwise noted, performance is shown net of fees, on a NAV to NAV basis). CAM has not independently verified the information from other sources and GAM gives no assurance, expressed or implied, as to whether such information is accurate, true or complete. This document is not intended for distribution to or use by persons or entities with network of the further use of flow descriptions. Contained in this courned lies solely with the infermediary, Nothing, publication, publication, making available or use is contrary to laws or other regulations. The responsibility for the further use of flow descriptions, contained in the scourned lies solely with the infermediary, Nothing contained herein contained in the scourned lies solely with the infermediary. Nothing contained herein contained in the scourned lies solely with the infermediary. Nothing contained the sole of the contained in the scourned lies solely with the infermediary. Nothing contained the sole of the sole of the solely received in making and the contained in the sole of the solely received and solely as a soult an investor and are cannot interest the solely received and solely as a soult an investor and are cannot interest the solely solely received and solely solely and and and solely as a solely and interest the solely solely solely received and solely solely and and solely sol



version of the KID/KIID can be obtained free of charge from the authorized representative: Swedbank AS, Balasta dambis 1a, LV-1048 Riga or at www.gam.com. LIECHTENSTEIN: The legal documents in English and the KID/KIID in German, can be obtained free of charge from the paying agent Liechtenstein LGT Bank AG, Herrengasse 12, FL-9490 Vaduz or on the internet at www.gam.com. LITHUANIA: The English version of the KID/KIID can be obtained free of charge from the authorized representative: Swedbank AB, Konstitucijos pr. 20A, LT - 0.3502 Vilnius or at www.gam.com. LUXEMBOURG: The legal documents in English can be obtained free of charge from FundRock Management Company S.A. or on the internet at www.gam.com. NCHERLANDS: The English version of the KID/KIID can be obtained free of charge on the internet at www.gam.com. NCHERLANDS: The English version of the KID/KIID can be obtained free of charge on the internet at www.gam.com. SPAIN: The legal documents can be obtained free of charge. On the internet at www.gam.com. SPAIN: The legal documents can be obtained free of the KID/KIID can be obtained free of charge. On the internet at www.gam.com. SPAIN: The English respective for the KID/KIID in Spanish, free of charge, from the Paying Agent in Spain, ATI. 12 Capital Inversiones AV., SA., Montalbán 9, 28014 Madrid or on the internet at www.gam.com. SWEDEN: The English version of the prospectus and the Swedish version of the KID/KIID can be obtained free of charge. From the Swiss Representative: Carne Global Fund Managers (Schweiz) AG, Gartenstrasse 25, CH-8002 Zurich or on the internet at www.gam.com. Paying Agent is Sain, Arie of Charge from the Swiss Representative: Carne Global Fund Managers (Schweiz) AG, Gartenstrasse 25, CH-8002 Zurich or on the internet at www.gam.com. Paying Agent is State Street Bank International GmbH, Munich, Zurich Branch, Kalanderplatz 5, P.O. Box, CH-8027 Zurich. UNITED KINDOM: As far as UCTIS described heria hare recognised sochemes under section 284 of the Financial Services and Markets Act 20