

Allianz Euro Credit SRI - RT - EUR

Corporate bond fund

Investment Objective

The fund concentrates on investment-grade corporate bonds that are denominated in euros. In the selection process fund management follows a sustainable and responsible investment ("SRI") approach taking the following evaluation criteria into account: social policy, respect for human rights, corporate governance, environmental policy and ethics. Up to 10 % of fund assets may be invested in non-investment grade bonds provided that they are rated at least BB- (Standard & Poor's categorization) upon acquisition. The proportion of bonds from emerging market countries is limited to 10 %. Foreign currency exposure exceeding 10 % of fund assets needs to be hedged against euros. The fund's investment objective is to generate capital growth over the long term.

Fund Manager

Laetitia Talavera-Dausse (since 06/15/2023)

Solène Giraud (since 06/15/2023)

Carl Pappo (since 06/15/2023)

Performance

Over 10 Years 1



■ Fund (base value = 100) ■ Benchmark (base value = 100)²

Annual Performance (%) 1

	Fund	Benchmark ²
05/31/2015 - 05/31/2016	2.04	2.10
05/31/2016 - 05/31/2017	4.30	2.80
05/31/2017 - 05/31/2018	-0.55	0.61
05/31/2018 - 05/31/2019	4.23	3.09
05/31/2019 - 05/31/2020	1.14	-0.16
05/31/2020 - 05/31/2021	7.93	4.54
05/31/2021 - 05/31/2022	-12.24	-8.85
05/31/2022 - 05/31/2023	-5.06	-2.88
05/31/2023 - 05/31/2024	7.97	5.20
05/31/2024 - 05/31/2025	6.25	6.55

Performance History (%) 1

	YTD	1M	3M	6M	1 Y	3Y	3Y p.a.	5Y	5Y p.a.	10Y	10Y p.a.	S. Inc.	S. Inc. p.a.	2020	2021 2	2022	2023	2024
Fund	0.84	0.42	0.03	0.61	6.25	8.92	2.89	3.17	0.63	15.10	1.42	71.40	3.37	4.99	-0.69 -	18.60	9.36	6.49
Benchmark ²	1.59	0.52	0.49	1.16	6.55	8.86	2.87	3.73	0.73	12.73	1.21	66.98	3.21	2.77	-0.97 -	13.47	8.01	4.67

Past performance does not predict future returns.

Key Information

ISIN / German security no.	LU1173936078 / A14 MUM
Bloomberg Ticker / Reuters Ticker	ALECSRT LX / ALLIANZGI01
Benchmark ²	ICE BOFAML Euro Corporate Index (in EUR)
EU SFDR Category ³	Article 8
Management company	Allianz Global Investors GmbH, Luxembourg
Investment manager	Allianz Global Investors UK Ltd & Allianz Global Investors GmbH, France Branch, Paris & Allianz Global Investors GmbH, Frankfurt
Custodian bank	State Street Bank International GmbH - Luxembourg branch
Launch date	04/24/2015
Net assets	2,255.08 mn. EUR
Share class volume	27.90 mn. EUR
Financial year end	9/30/
Accumulation on 12/31/2017	0.37 EUR
Registered for sale in	AT, BE, CH, DE, ES, FR, GB, HR, LI, LU, NL
Number of Holdings	252

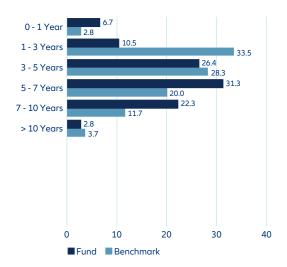
Risk/ Return Ratios ¹

	3 Years	5 Years
Alpha (%)	0.02	-0.11
Beta	1.20	1.24
Coefficient of correlation	0.92	0.93
Information ratio	0.01	-0.04
Sharpe ratio ⁴	0.00	-0.13
Treynor ratio	0.02	-0.71
Tracking error (%)	3.21	2.83
Volatility (%) ⁵	7.76	6.95

Allianz Euro Credit SRI - RT - EUR 05/31/2025

Portfolio Structure 6

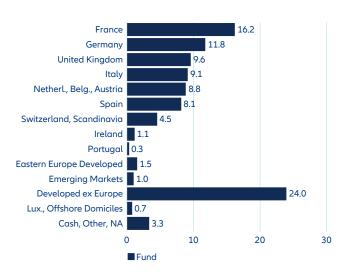
Duration Breakdown (%) (weighted by market value)



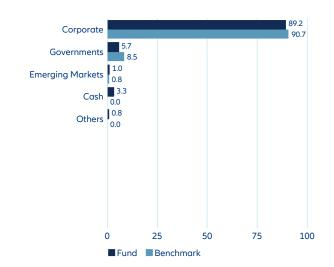
Top 10 Holdings (%) 7

Total	14.70
VOLKSBANK WIEN AG FIX TO FLOAT 5.750% 21.06.2034	1.28
AROUNDTOWN SA EMTN FIX 1.625% 31.01.2028	1.30
AROUNDTOWN SA EMTN FIX 4.800% 16.07.2029	1.35
SANTANDER HOLDINGS USA FIX TO FLOAT 5.741% 20.03.2031	1.35
BNP PARIBAS 144A FIX TO FLOAT 5.786% 13.01.2033	1.40
BARCLAYS PLC FIX TO FLOAT 4.506% 31.01.2033	1.42
BPCE SA NC5. CONV FIX TO FLOAT 1.500% 13.01.2042	1.47
SOCIETE GENERALE EMTN FIX TO FLOAT 3.375% 14.05.2030	1.49
BUONI POLIENNALI DEL TES 10Y FIX 1.600% 01.06.2026	1.78
INTESA SANPAOLO SPA 144A FIX TO FLOAT 8.248% 21.11.2033	1.86

Country/Location Breakdown (%) (weighted by market value)



Issuer/type of issue Breakdown (%) (weighted by market value)



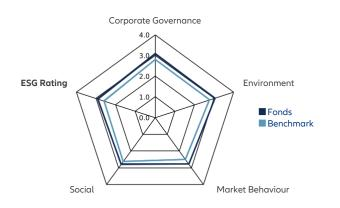
Fee Structure

All-in fee in % p.a. ⁸	currently 0.64 (max. 0.90)
TEP (%) 9	0.69

Key Figures

Yield to worst (%) ¹⁰	2.78
Yield to Maturity (%) 11	2.80
Eff. Duration incl. derivatives and cash	4.49
Average rating	A-
Average nominal return (%)	3.80

ESG Profile (calculated upon a rated ESG asset area) 12



ESG Selectivity Rate and Human Rights

Between 60% and 70% of the stocks of AllianzGI GmbH European equities universe are eligible to ESG plan and human rights.

ESG Ratings

Fonds	Corporate Governance	3.09
	Environment	3.04
	Market Behaviour	2.77
	Social	2.79
	ESG Rating	2.91
Benchmark	Corporate Governance	2.81
	Environment	2.77
	Market Behaviour	2.50
	Social	2.63
	ESG Rating	2.60

Allianz Euro Credit SRI - RT - EUR 05/31/2025

Opportunities

- + Interest income from bonds, capital gains opportunities on declining market yields
- + Focus on issuers with good credit quality
- + Sustainable and responsible investment approach
- Possible extra returns through single security analysis and active management

Risks

- Interest rates vary, bonds suffer price declines on rising market yields
- Limited return potential of investment-grade corporate bonds
- SRI approach narrows the range of available issuers
- Success of single security analysis and active management not auaranteed

FOR FUND DISTRIBUTORS AND PROFESSIONAL INVESTORS ONLY

- 1) Calculated at the net asset value, excl. front-end load, distributions reinvested. Calculation according to method as defined by BVI, the German Fund Companies Association. Any front-end loads reduce the capital employed and the performance. All performance data since 13/01/2015 of Allianz Euro Credit SRI RT EUR prior to the launch date, 24/04/2015 refer to another share class of the same investment fund. All performance data from 04/03/2009 to 13/01/2015 refer to another investment fund. This does not imply that Allianz Euro Credit SRI RT EUR will experience a similar performance in the future. All share classes/investment funds mentioned above are based on the same investment objectives and strategies as well as risk profiles and fee structures. Past performance does not predict future returns
- 2) Benchmark history: until 28/12/2022 BLOOMBERG Euro Aggregate Corporates Total Return (in EUR), until 30/06/2019 Bloomberg Barclays Capital Euro-Aggregate Corporate Index, until 31/12/2010 B_A75: Allianz Euro Credit ISR
- 3) This fund has been classified as an Article 8 under SFDR: EU Sustainable Finance Disclosure Regulation. Information accurate at time of publishing. Investors should take into account all the characteristics and/ or objectives of the fund as described in its prospectus and Key Investor Document (regulatory.allianzgi.com).
- 4) The Sharpe ratio states the relationship between the return generated by the fund and the investment risk. The fund's excess return versus the risk-free market rate is compared to volatility. Negative values are not meaningful.
- 5) Volatility measures the fluctuation range of the fund's performance over a specified period of time.
- 6) This is for guidance only and not indicative of future allocation.
- 7) Securities mentioned in this document are for illustrative purposes only and do not constitute a recommendation or solicitation to buy or sell any particular security. These securities will not necessarily be comprised in the portfolio by the time this document is disclosed or at any other subsequent date.
- 8) The all-in fee includes the expenses previously called management, administration and distribution fees. Any payment of a trail fee by the management company to a distribution partner will be effected from the all-in fee.
- 9) TER generally: Total cost (except transaction costs) charged to the fund during the last financial year. TER for funds-of-funds: The costs incurred by the fund itself (except transaction costs). Since the fund held other investment units ("target funds") in the reporting period, further costs, charges and fees may have been incurred at the level of the target fund.
- 10) Represents the lowest potential yield that an investor could theoretically receive on the bond up to maturity if bought at the current price (excluding the default case of the issuer). The yield to worst is determined by making worst-case scenario assumptions, calculating the returns that would be received if worst-case scenario provisions, including prepayment, call or sinking fund, are used by the issuer (excluding the default case). It is assumed that the bonds are held until maturity and interest income is reinvested on the same conditions. Calculation is before currency hedging. The yield to worst is a portfolio characteristic; in particular, it does not reflect the actual fund income. The expenses charged to the fund are not taken into account. As a result, the yield to worst is not suitable as an indicator of the future performance of a bond fund. Forecasts are not a reliable indicator of future results.
- 11) The yield to maturity of a bond indicates what capital growth p.a. is theoretically possible up to maturity, if bought at the current price. In addition to coupon income, any price gains/losses up to repayment of the bond are taken into account. The yield to maturity of a fund is the weighted average of the yield to maturity of all the bonds that are held. It is assumed that the bonds are held until maturity and interest income is reinvested on the same conditions. The yield to maturity is a portfolio characteristic; in particular, it does not reflect the actual fund income. The expenses charged to the fund are not taken into account. As a result, the yield to maturity is not suitable as an indicator of the future performance of a bond fund.
- 12) Notation scale from 0 to 4. At least 100% of portfolio assets must comply with our human rights standards (an ex ante filter is applied) and at least 95% of portfolio asset must have an ESG rating of 2 or more (the ESG rating being calculated on the basis of a weighted average of the other four criteria weightings varying according to the sector of the issuer).

Disclaimer

Investing involves risk. The value of an investment and the income from it may fall as well as rise and investors might not get back the full amount invested. Investing in fixed income instruments may expose investors to various risks, including but not limited to creditworthiness, interest rate, liquidity and restricted flexibility risks. Changes to the economic environment and market conditions may affect these risks, resulting in an adverse effect to the value of the investment. During periods of rising nominal interest rates, the values of fixed income instruments (including positions with respect to short-term fixed income instruments) are generally expected to decline. Conversely, during periods of declining interest rates, the values of these instruments are generally expected to rise. Liquidity risk may possibly delay or prevent account withdrawals or redemptions. Allianz Euro Credit SRI is a sub-fund of Allianz Global Investors Fund SICAV, an open-ended investment company with variable share capital organised under the laws of Luxembourg. The value of the units/share lasses may be different and possibly higher. Past performance does not predict future returns. If the currency or an increased valatility. The valatility of other Unit/Share Classes may be different and possibly higher. Past performance does not predict future returns. If the currency in which the past performance is displayed differs from the currency of the country in which the investor's local currency. This is for information only and not to be construed as a colicitation or an invitation to make an offer, to conclude a contract, or to buy or sell any securities. The products or securities described herein may not be available for sale in all jurisdictions or to certain categories of investors. This is for distribution only as permitted by applicable law and in particular not available to residents and/or nationals of the USA. The investment opportunities described herein do not take into account the specific investment opportunities d