## PASSIVE

# **iShares Emerging Markets Government Bond** Index Fund (LU)

## D2 Euro

### **BlackRock Global Index Funds**

Performance, Portfolio Breakdowns and Net Asset information as at: 31-May-2025. All other data as at: 09-Jun-2025. This document is marketing material. For the Investors in LatAm. Investors should read the KIID/PRIIPs document and prospectus prior to investing, and should refer to the prospectus for the funds full list of risks.

### **FUND OVERVIEW**

- The Fund aims to match the performance of the JP Morgan EMBI Global Diversified Custom Defaults Index, the Fund's benchmark index (Benchmark Index).
- The Fund is passively managed and will invest in a portfolio of bonds/ fixed income (FI) securities that as far as possible and practicable consist of the component securities of the Benchmark Index. The Fund will strategically select a representative sample of the securities in the Benchmark Index to construct the portfolio.
- The Benchmark Index is based on the long-established flagship J.P. Morgan EMBI Global Diversified and follows its methodology closely, while offering a more accessible universe by limiting the eligibility of non-performing issuers. The Benchmark Index measures the performance of US Dollar denominated bonds issued by governments and government agencies that are 100% guaranteed or owned by the governments and government agencies of emerging markets countries.

### **RISK INDICATOR**

### Lower Risk

#### Potentially Lower Rewards

## **Higher Risk**

<del>(</del>						$\longrightarrow$
1	2	3	4	5	6	7

**CAPITAL AT RISK:** The value of investments and the income from them can fall as well as rise and are not guaranteed. Investors may not get back the amount originally invested.

#### **KEY RISKS:**

- Changes to interest rates, credit risk and/or issuer defaults will have a significant impact on the performance of fixed income securities. Non-investment grade fixed income securities can be more sensitive to changes in these risks than higher rated fixed income securities. Potential or actual credit rating downgrades may increase the level of risk.
- Emerging markets are generally more sensitive to economic and political conditions than developed markets. Other factors include greater 'Liquidity Risk', restrictions on investment or transfer of assets, failed/delayed delivery of securities or payments to the Fund and sustainability-related risks.
- Counterparty Risk: The insolvency of any institutions providing services such as safekeeping of assets or acting as counterparty to derivatives or other instruments, may expose the Fund to financial loss.
- Credit Risk: The issuer of a financial asset held within the Fund may not pay income or repay capital to the Fund when due.
- Liquidity Risk: Lower liquidity means there are insufficient buyers or sellers to allow the Fund to sell or buy investments readily.

### **KEY FACTS**

Asset Class : Fixed Income

Benchmark : JPM Emerging Markets Bond Index Global Diversified Custom Defaults - EUR

Fund Launch Date: 28-May-2013

Share Class Launch Date: 09-May-2018

Share Class Currency : EUR

Use of Income : Accumulating

Net Assets of Fund (M): 2,263.98 USD

Morningstar Category : Global Emerging Markets Bond

SFDR Classification : Other

Domicile: Luxembourg

ISIN: LU1811365292

Management Company : BlackRock (Luxembourg) S.A.

#### FEES AND CHARGES

Annual Management Fee: 0.20%

Ongoing Charge: 0.27%

Performance Fee: 0.00%

#### **DEALING INFORMATION**

Dealing Frequency: Daily, forward pricing basis Settlement : Trade Date + 3 days

#### PORTFOLIO CHARACTERISTICS

Effective Duration : 6 38 Years Weighted Average Maturity: 10.68 Years 3y Beta: 0.96

Standard Deviation (3y): 7.98

Yield To Maturity: 6.86%

Number of Holdings: 989

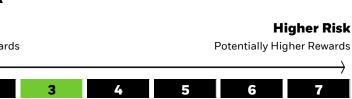
## **PORTFOLIO MANAGEMENT**

Vlad Borysenko

Not FDIC Insured - No Bank Guarantee - May Lose Value



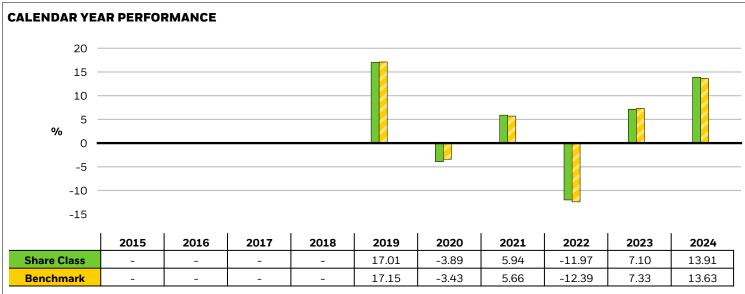




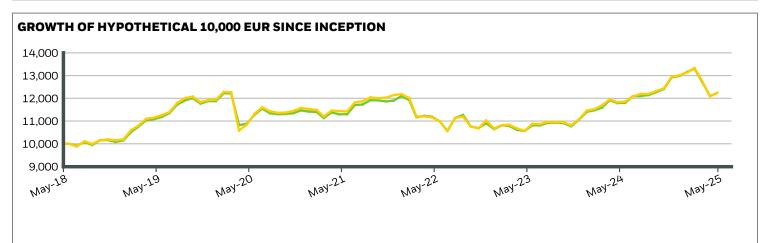
# iShares Emerging Markets Government Bond Index Fund (LU)



D2 Euro BlackRock Global Index Funds



Z During this period performance was achieved under circumstances that no longer apply.



CUMULATIVE & ANNUALIZED PERFORMANCE								
	CUMULATIVE (%)					ANNUALISED (% p.a.)		
	1m	3m	6m	YTD	<b>1</b> y	Зу	5у	Since Inception
Share Class	1.27	-7.94	-5.19	-5.68	3.81	3.70	1.68	3.39
Benchmark	1.23	-8.22	-5.47	-5.97	3.23	3.66	1.58	3.29

The figures shown relate to past performance. Past performance is not a reliable indicator of current or future performance and should not be the sole factor of consideration when selecting a product or strategy. Share Class and Benchmark performance displayed in EUR, hedged share class benchmark performance is displayed in USD. Performance is shown on a Net Asset Value (NAV) basis, with gross income reinvested where applicable. The return of your investment may increase or decrease as a result of currency fluctuations if your investment is made in a currency other than that used in the past performance calculation. **Source:** BlackRock

Share Class Benchmark

iShares Emerging Markets Government Bond Index Fund (LU)D2 Euro

JPM Emerging Markets Bond Index Global Diversified Custom Defaults - EUR

Not FDIC Insured - No Bank Guarantee - May Lose Value

# iShares Emerging Markets Government Bond Index Fund (LU) D2 Euro



# **BlackRock Global Index Funds**

TOP 10	HOL	DINGS.	(%)
--------	-----	--------	-----

ARGENTINA REPUBLIC OF GOVERNMENT 4.125 07/09/2035	0.87%
ARGENTINA REPUBLIC OF GOVERNMENT 0.75 07/09/2030	0.69%
ECUADOR REPUBLIC OF (GOVERNMENT) RegS 5.5 07/31/2035	0.56%
ARGENTINA REPUBLIC OF GOVERNMENT 5 01/09/2038	0.51%
URUGUAY (ORIENTAL REPUBLIC OF) 5.1 06/18/2050	0.49%
GHANA (REPUBLIC OF) DISCO RegS 5 07/03/2035	0.42%
ARGENTINA REPUBLIC OF GOVERNMENT 3.5 07/09/2041	0.40%
OMAN SULTANATE OF (GOVERNMENT) RegS 6.75 01/17/2048	0.34%
GHANA (REPUBLIC OF) DISCO RegS 5 07/03/2029	0.34%
POLAND (REPUBLIC OF) 5.5 03/18/2054	0.33%
Total of Portfolio	4.95%
Holdings subject to change	

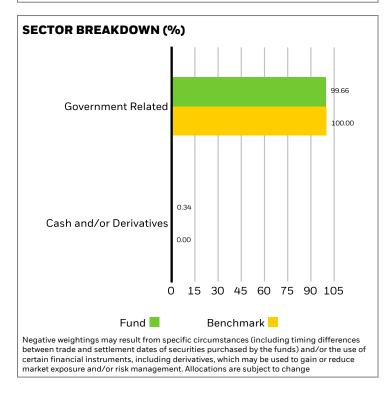
3.78 0 - 1 Years 3.98 6.15 6.41 1-2 Years 9.85 2 - 3 Years 10.00 15.60 3 - 5 Years 15.55 11.33 5 - 7 Years 11.27 19.98 7 - 10 Years 19.95 6.56 10 - 15 Years 6.55 5.79 15 - 20 Years 5.75 20.62 20+ Years 20.54 0.34 Cash and Derivatives 0.00 5 10 15 20 25  $\cap$ 

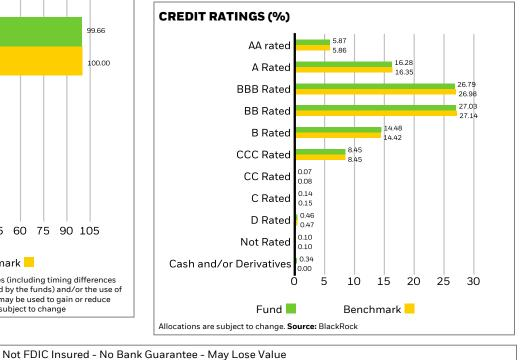
Fund 📕

Allocations are subject to change. Source: BlackRock

Benchmark

**MATURITY BREAKDOWN (%)** 





# iShares Emerging Markets Government Bond Index Fund (LU) D2 Euro

#### GLOSSARY

**SFDR Classification: Article 8:** Products that promote environmental or social characteristics and promote good governance practices. **Article 9:** Products that have sustainable investments as an objective and follow good governance practices. **Other:** Products that do not meet the criteria to be classified as Article 8 or 9.

BlackRock Global Index Funds

**Yield to Maturity:** Yield to Maturity (YTM) is the discount rate that equates the present value of bond's cash flows with its market price (including accrued interest). The fund YTM is the weighted average of fund's individual bond holding YTMs based upon Net Asset Value ('NAV'). The measure does not include fees and expenses. For callable bonds, YTM is the Yield-to-Worst.

## IMPORTANT INFORMATION:

In Latin America, for institutional investors and financial intermediaries only (not for public distribution). This material is for educational purposes only and does not constitute investment advice or an offer or solicitation to sell or a solicitation of an offer to buy any shares of any fund or security and it is your responsibility to inform yourself of, and to observe, all applicable laws and regulations of your relevant jurisdiction. If any funds are mentioned or inferred in this material, such funds may not been registered with the securities regulators of Argentina, Brazil, Chile, Colombia, Mexico, Panama, Peru, Uruguay or any other securities regulator in any Latin American country and thus, may not be publicly offered in any such countries. The securities regulators of any country within Latin America have not confirmed the accuracy of any information contained herein. No information discussed herein can be provided to the general public in Latin America. The contents of this material are strictly confidential and must not be passed to any third party.

This document is marketing material. BlackRock Global Index Funds (BGIF) is an open ended variable capital investment company established under the laws of the Grand Duchy of Luxembourg which is available for sale in certain jurisdictions only. BGIF is not available for sale in the U.S. or to U.S. persons. Product information concerning BGIF should not be published in the U.S. BlackRock Investment Management (UK) Limited is the Principal Distributor of BGIF and it and/or the Management Company (BLACKROCK (LUXEMBOURG) S.A ("BLUX")) may terminate marketing at any time. In the UK, subscriptions in BGIF are valid only if made on the basis of the current Prospectus, the most recent financial reports and the Key Investor Information Document, and in EEA and Switzerland subscriptions in BGIF are valid only if made on the basis of the current Prospectus, the most recent financial reports and the Packaged Retail and Insurance-based Investment Products Key Information Document (PRIIPs KID) which are available in registered jurisdictions and local language where they are registered, these can be found at www.blackrock.com on the relevant product pages. These may not be available to investors in certain jurisdictions where the Fund in question has not been authorised. Investors should understand all characteristics of the funds objective before investing. The BGIF range employs a swing-pricing methodology in order to protect existing investors from the dilution impact of trading costs caused by shareholder activity in the funds. The published Net Asset Value (NAV) may include a swing-price adjustment which, along with market movements between Fund valuation and market close, has the potential to distort apparent performance and tracking error. For information on investor rights and how to raise complaints please go to https:// www.blackrock.com/corporate/compliance/investor-right available in in local language in registered jurisdictions.

#### For investors in Latin America

This material is for educational purposes only and does not constitute investment advice or an offer or solicitation to sell or a solicitation of an offer to buy any shares of any fund or security and it is your responsibility to inform yourself of, and to observe, all applicable laws and regulations of your relevant jurisdiction. If any funds are mentioned or inferred in this material, such funds may not been registered with the securities regulators of Argentina, Brazil, Chile, Colombia, Mexico, Panama, Peru, Uruguay or any other securities regulator in any Latin American country and thus, may not be publicly offered in any such countries. The securities regulators of any country within Latin America have not confirmed the accuracy of any information contained herein. No information discussed herein can be provided to the general public in Latin America. The contents of this material are strictly confidential and must not be passed to any third party.

Any research in this document has been procured and may have been acted on by BlackRock for its own purpose. The results of such research are being made available only incidentally. The views expressed do not constitute investment or any other advice and are subject to change. They do not necessarily reflect the views of any company in the BlackRock Group or any part thereof and no assurances are made as to their accuracy.

This document is for information purposes only and does not constitute an offer or invitation to anyone to invest in any BlackRock funds and has not been prepared in connection with any such offer.

© 2025 BlackRock, Inc. or its affiliates. All Rights Reserved. BLACKROCK iShares, are trademarks of BlackRock, Inc. or its affiliates. All other trademarks are those of their respective owners.

Not FDIC Insured - No Bank Guarantee - May Lose Value

**Effective Duration:** Effective duration is a measure of a fund's interestrate sensitivity. Put simply, the longer a fund's duration, the more sensitive the fund is to shifts in interest rates. So a fund with a duration of 10 years is twice as volatile as a fund with a five-year duration.

